







Rev:B

0120A02006001L

Power Divider

DC-6GHz 2Way SMA 2W Resistive Power Divider

Features

*

Use as Divider or Combiner



Low Insertion Loss & VSWR





Electrical Specifications

Frequency	DC-6GHz
Insertion Loss (Including Theoretical Loss)	7.0dB(Max.)
VSWR	1.4:1(Max.)
Amplitude Unbalance	±0.5dB(Max.)
Power:Forward:	2W (CW)
Reverse:	1W
Impedance	50Ohm
Connection	SMA Female

Mechanical

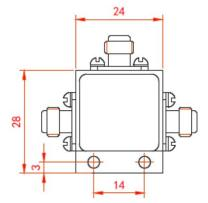
Environmental

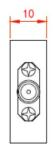
Operating Temperature -40°C~70°C

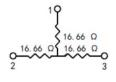
Material

Part	Material	Plated
Connector	Stainless Steel	

Outling Drawing (Unit:mm)







Test Report

